





# Waste Water Management

Participatory Planning, Budgeting and Implementation

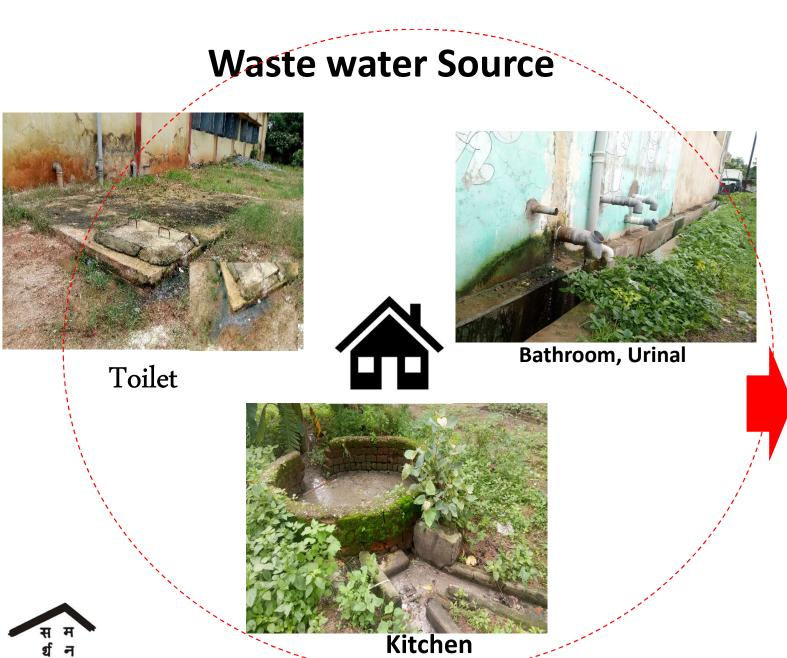


#### Discussion

- Waste Water Source
- Planning process
- Budgeting & Convergence
- Method & process for Waste water Management
- Role of GP, VWSC, SHC & CBO's
- Challenges & Way forward









## Participatory Planning

Training of VWSC, GP,

Formation of planning team

House hold Survey Selection of Technology & Process

Priority & Timeline













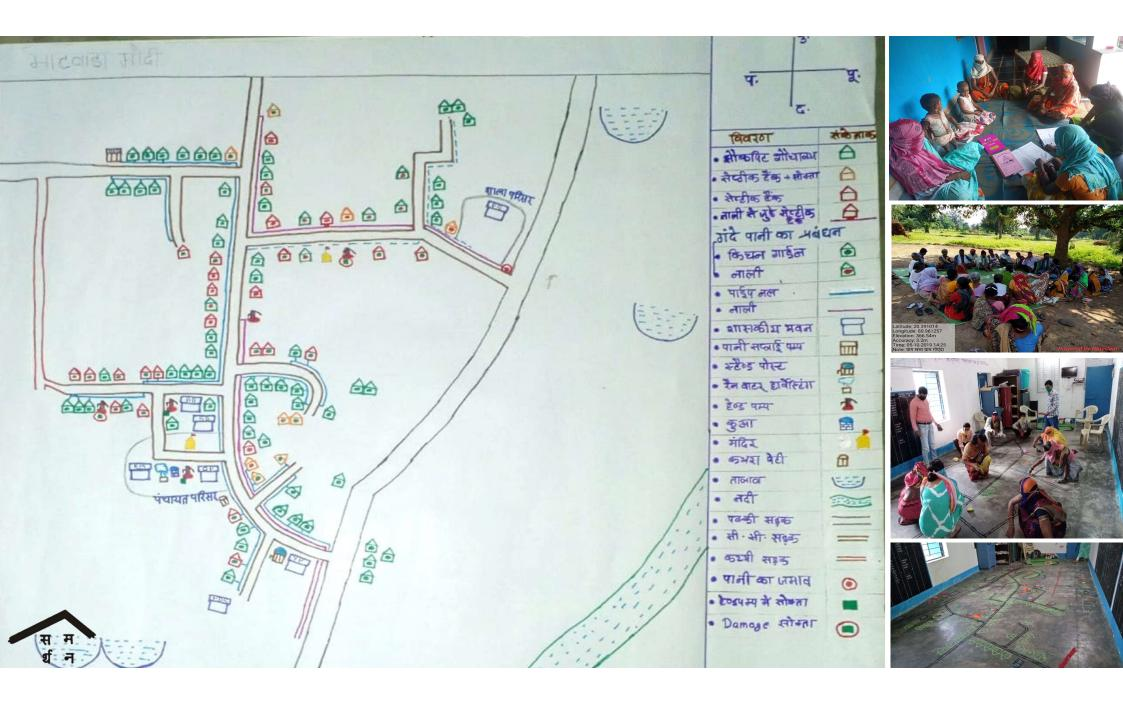


PRA \_ Mapping to disposal side of waste water.

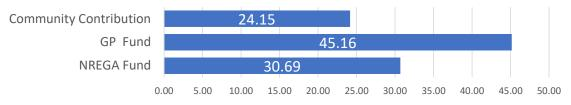


Budgets,
Convergence
with NREGA
+ Community
contribution,
Approval by
GS

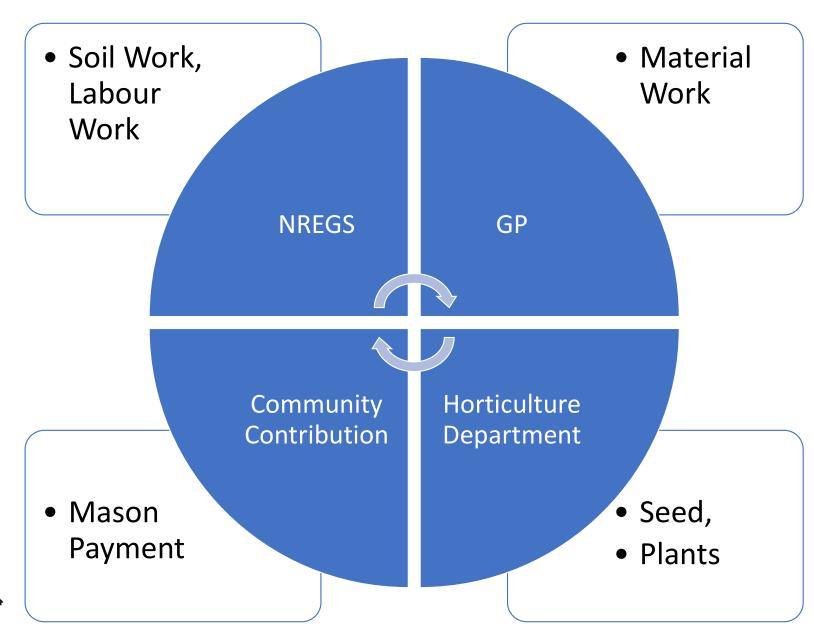




#### **Budgeting & Convergence**



Source	Intervention	Unit	No of HH	Cost @ Unit	Total Budget	NREGA Fund	GP Fund	Community Contribution
Gry Water								
House Hold Level	Waste Water Filtration	No of HH	103	2,500	257,500	103,000	103,000	51,500
	Kitchen Garden Development	No of HH	10	6,500	65,000	40,000	-	25,000
	Plantation/Banana Plant	No of HH	7	3500	24,500	7,000	17,500	
	Lich Pit	No of HH	0	0	-	-	-	-
	Drain	No of HH	0	0	-	-	-	_
Community & intitution Level	Waste Water Filtration	No of place	11	12000	132,000	19,800	106,700	5,500
	Community Level Plantation / Banana Plant	No of place	11	10000	110,000	19,800	84,700	5,500
	Drain	0	0	0	-	-	-	-
		Sub Total			589,000	189,600	311,900	87,500
Black Water								
House Hold Level	Lich Pit	No of HH	36	3500	126,000	36,000	-	90,000
Institutional	Evapotranspiration pit	No of HH	2	10000	20,000	-	20,000	-
		Sub Total			146,000	36,000	20,000	90,000
स म 🖥	(	Grand Total			735,000	225,600	331,900	177,500









## **Gray Water**

Selection of simple method & process for Waste water Management



























#### **Wastewater filtration**



# **Black Water Management** 3. Anaerobic Filter 4. Planted Gravel Filter **Evapotranspiration Toilet**

#### Role of GP, VWSC, SHC & CBO's

